Totals

2010-2011 GMT Reports for District (or Undistricted) District 31 D

-4

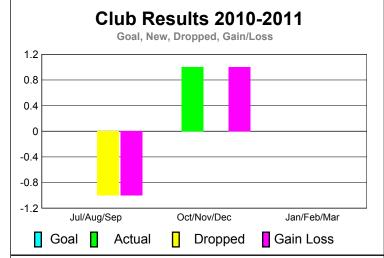
-8 -12

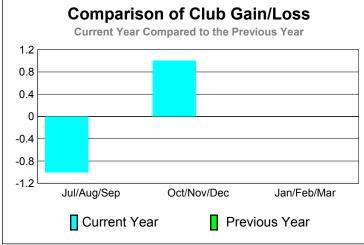
Jul/Aug/Sep

Current Year

GMT: CARL HARRELL Location: NORTH CAROLINA GMT CA: 1

		<u>Club</u> 201	<u>Clubs</u> 2009-2010		
Month	New Club <u>Goal</u>	Actual New <u>Clubs</u>	Actual Dropped <u>Clubs</u>	Gain/ Loss of <u>Clubs</u>	Gain/ Loss of <u>Clubs</u>
Jul/Aug/Sep	0	0	-1	-1	0
Oct/Nov/Dec	0	1	0	1	0
Jan/Feb/Mar	0	0	0	0	0





YTD Status Quo Clubs 2010-2011

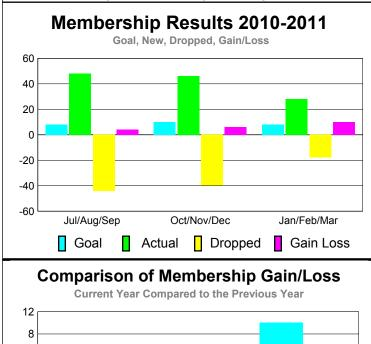
Status Quo Clubs Compared to Status Quo Members

6
4
2
0
-2
-4
-6

Jul/Aug/Sep Oct/Nov/Dec Jan/Feb/Mar

Status Quo Clubs Total Status Quo Members

<u>MEMBERSHIP</u>								
	<u>N</u>	<u> Aember</u>	<u>Membership</u>					
		201	2009-2010					
	·							
	Net	Actual	Actual	Gain/	Gain/			
76 17	Memb	New	Dropped	Loss of	Loss of			
Month	<u>Goal</u>	<u>Memb</u>	<u>Memb</u>	<u>Memb</u>	<u>Memb</u>			
Jul/Aug/Sep	8	48	-44	4	-4			
Oct/Nov/Dec	10	46	-40	6	-11			
Jan/Feb/Mar	8	28	-18	10	-2			
Totals	26	122	-102	20	-17			



Gender Comparison 2010-2011

Oct/Nov/Dec

Jan/Feb/Mar

Previous Year

